F. L. Stanton Elementary School

DD

0

DD

-4)=

Dal

បាតាត

GO Team Meeting

April 2, 2025

## Agenda

- I. Call to Order
- II. Roll Call; Establish Quorum

#### III. Action Items

- a. Approval of Agenda
- b. Approval of Previous Minutes:
- c. Optional School Uniform Recommendation Vote

#### **IV.** Discussion Items

- a. 2025 Spring MAPS results
- b. Needs Assessment
- c. Optional School Uniform Overview
  - a. ACTION ITEM: Vote to approve school uniform recommendations

200

#### V. Information Items

- a. Principal's Report
- b. Cluster Advisory Team Report 3/24/2025
- c. GO Team Elections
- VI. Announcements
  - I. Upcoming Dates at FLS
  - II. GO Team Courses

#### **VII.** Public Comment

VIII.Adjournment

## 2025 Spring MAPS Results



## **Data Points to Consider**

- Spring Results
- Fall to Spring Comparison
  - Literacy
  - Numeracy
  - Science

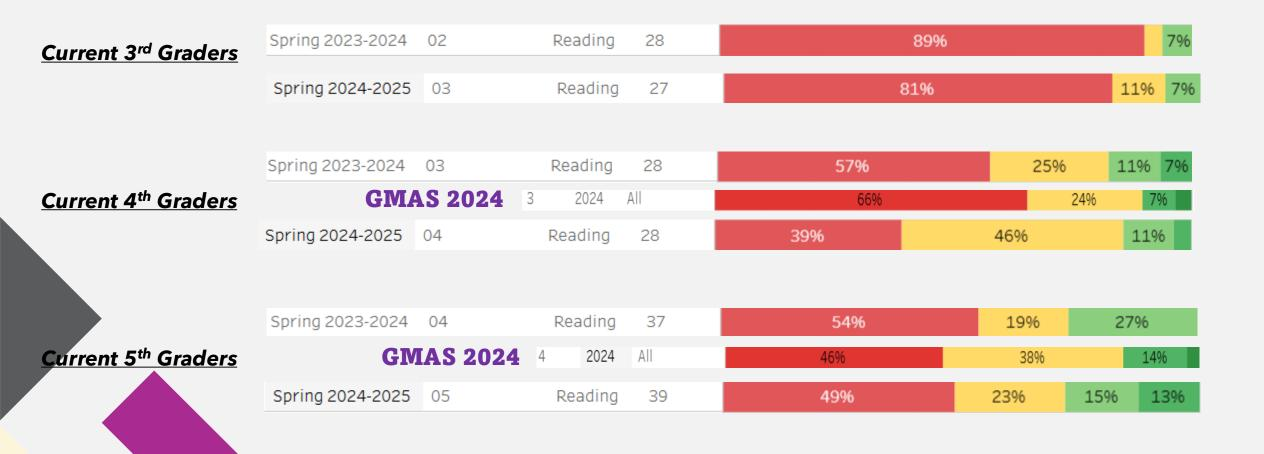
## Reading 2024-2025 MAP Trend

	Fall 2024-2025	02	Reading	24	33%	38% 29%		
<u>2nd Grade</u>	Winter 2024-2025	02	Reading	27	41%	30%	26%	
	Spring 2024-2025	02	Reading	28	46%	32%	14%	7%
	Fall 2024-2025	03	Reading	28	79%		18%	
<u>3<sup>rd</sup> Grade</u>	Winter 2024-2025	03	Reading	25	72	%	20% 8%	
	Spring 2024-2025		Reading	27	81%		11%	7%
	Fall 2024-2025	04	Reading	26	50%	31%	15%	
<u>4<sup>th</sup> Grade</u>	Winter 2024-2025	04	Reading	26	46%	38%	129	6
	Spring 2024-2025	04	Reading	28	39%	46%	119	%
	Fall 2024-2025	05	Reading	35	51%	23%	20%	6%
<u>5th Grade</u>	Winter 2024-2025	05	Reading	36	53%	19%	25%	
	Spring 2024-2025	05	Reading	39	49%	23%	15% 1	.3%

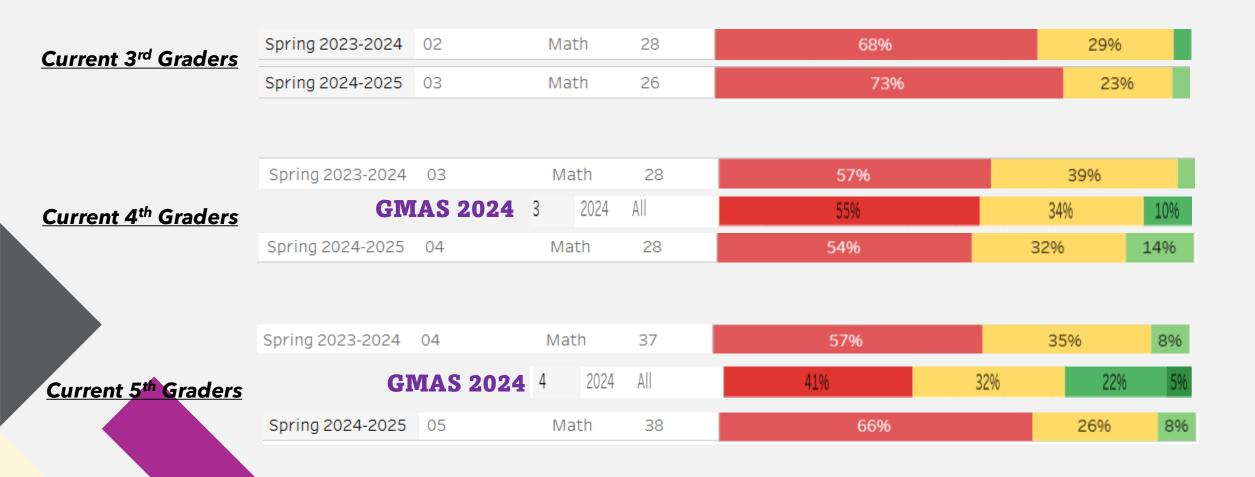
## **Math 2024-2025 MAP Trend**

	Fall 2024-2025	02	Math	24	38%	38%	21	.%
<u>2nd Grade</u>	Winter 2024-2025	02	Math	27	41%	37%	19	9%
	Spring 2024-2025	02	Math	28	43%	469	%	11%
	Fall 2024-2025	03	Math	28	54%		43%	
<u>3rd Grade</u>	Winter 2024-2025	03	Math	25	64%		32%	
	Spring 2024-2025	03	Math	26	73%		23%	
	Fall 2024-2025	04	Math	26	50%		42%	8%
4 <sup>th</sup> Grade	Winter 2024-2025	04	Math	26	42%	46%	ó	12%
	Spring 2024-2025	04	Math	28	54%	32%		14%
•								
	Fall 2024-2025	05	Math	35	57%		34%	9%
Eth C								
5 <sup>th</sup> Grade	Winter 2024-2025	05	Math	36	64%		28%	8%
	Spring 2024-2025	05	Math	38	66%		26%	8%

## Reading Spring Comparison



## Math Spring Comparison



# **Science Trend**

MAP 2023-2024	Fall 2023-2024	31	48%	16%	29%	6%
	Winter 2023-2024	38	45%	26%	11% 13%	5%
	Spring 2023-2024	38	45%	26%	18% 8	3%

	<b>GMAS 2024</b>	5	2024	All	65%	14%	19%
--	------------------	---	------	-----	-----	-----	-----

	Fall 2024-2025	35	49%	17%	9%	20%	6%
<b>MAP 2024-2025</b>	Winter 2024-2025	36	42%	19%	8%	22%	8%
	Spring 2024-2025	37	38%	19%	22%	11%	11%

## Needs Assessment

## ACTIVITY



### **Needs Assessment**

During this Needs Assessment, we will look at data from the Spring MAPS administration and identify 2-3 potential needs for the 2025-2026 school year.

This discussion will help school leadership as they prepare for the 2025-2026 school year.

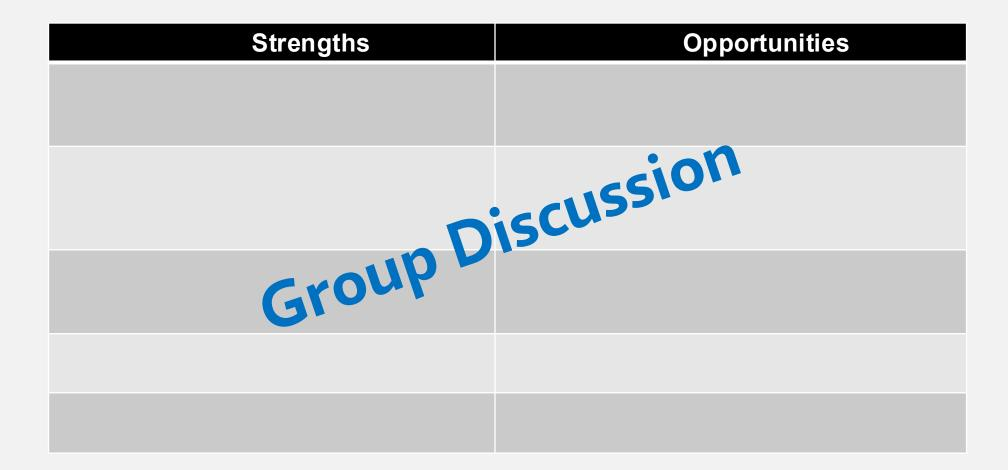
# Needs Assessment: Guiding Questions

- What does this data tell us?
- What good news is there to celebrate?
- Where are growth opportunities?
- What trends do we see in the data?

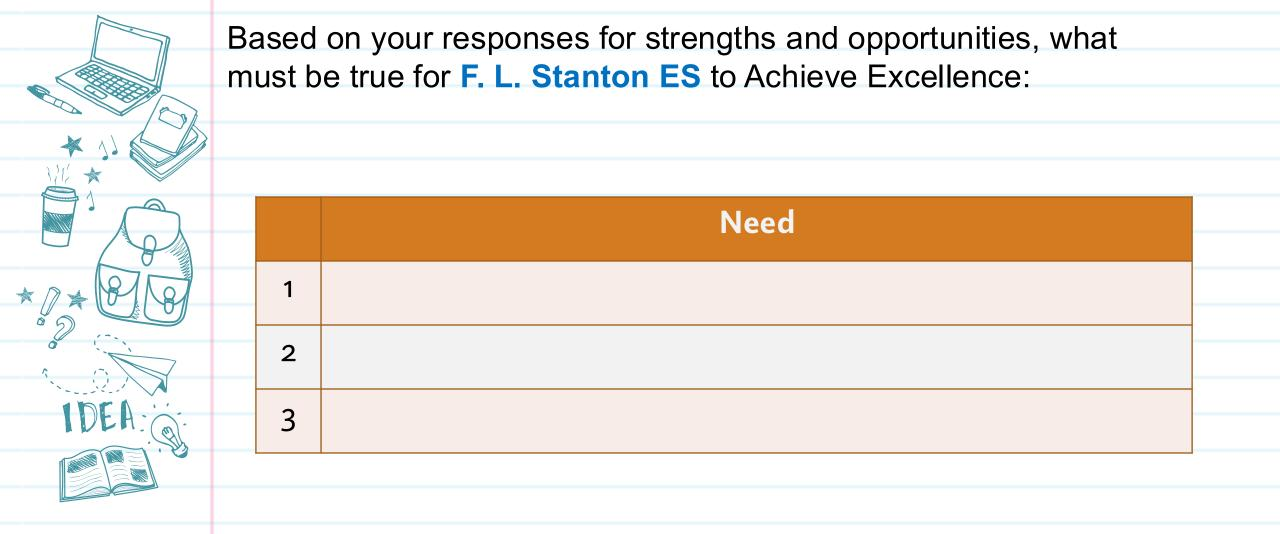


**ACTIVITY: Strengths & Opportunities** 

Based on your discussion about the school data, determine point of strength and opportunities for improvement and summarize them below.



### **Needs Assessment:**



## **Next Steps**

Principals will spend the summer preparing for SY2025-26 Schools will begin meeting after July 1 to organize their GO Teams for the year During the first business meeting in Fall 2025, principal and GO Teams will review strategic priorities and metrics for the year

## Information Items



## Principal's Report





- APS schools participated in a Family Engagement Survey FLS did not have enough respondents to have disaggregated results. (n=15)
- GaDOE released the 2024 School Climate Rating for CCRPI
  - FLS Score: 82.30
- The survey for this year just closed March 31, 2025.

## **2024 School Climate CCRPI Results**

HOW IS THIS SCHOOL

Ŕ 5 IDEA 0)

PERFORMING ON CL	IMATE?		*	****		
ELEMENTARY SCHOOL	82.5 AND BELOW	<b>★ ★ ★ ★</b> 82.6 to 87.1	<b>★ ★ ★ ★ ★</b> 87.2 to 91.7	<b>★ ★ ★ ★ ★</b> 91.8 to 96.3	★★★★★ 96.4 AND ABOVE	
SURVEY + View SURVE	EY data		73.6	58		
+ View DISCIP	+ View DISCIPLINE data					
$\widehat{}$	BSTANCE-FREE LEARNI		78			
+ View ATTEN	IDANCE data		84.9	98		


82.30

# Additional Information Items

- Cluster Advisory Team Report
- GO Team Elections
  - Find candidates at apsstrongschools.com
  - Vote APRIL 16-25
  - Households are sent a unique link based upon information in Infinite Campus
  - School Staff will be sent a link to their APS email address



## Announcements



#### FLS Events

- Talent Show 4/3
- Spring Break 4/7-4/11
- APTT & Egg Hunt 4/16
- King of the Court 4/18
- GMAS 4/28 5/14
- Field Day 5/16
- Awards Ceremony (1<sup>st</sup>-4<sup>th</sup>) 5/22
- Camp Jenny (5/23-5/25)
- Kdg Awards 5/28 @9:00 am
- 5<sup>th</sup> Grade Awards 5/28 @11:00 am
- Last Day of School 5/29
- GO Team Members
  - Complete your end of year surveys (AVAILABLE NOW! Check your email for the link)
    - Principal Feedback Survey
    - GO Team Satisfaction Survey
  - Complete your required trainings **ASAP** 
    - Contact the GO Team Office with any questions



